a Hewlett Packard Enterprise company

DATA SHEET

ARUBA CENTRAL

Unified, AI-powered cloud networking for branch, campus, and remote networks

Aruba Central is a powerful cloud networking solution that offers unmatched simplicity for today's networks. As the management and orchestration console for Aruba ESP (Edge Services Platform), Aruba Central provides a single point of control to oversee every aspect of wired and wireless LANs, WANs, and VPNs across campus, branch, and remote office locations.

Al-powered analytics, end-to-end orchestration and automation, and advanced security features are built natively into the solution. Live upgrades, robust reporting, and live chat support are also included, bringing more efficiency to day-to-day maintenance activities.

Built on a cloud-native, microservices architecture, Aruba Central delivers on enterprise requirements for scale and resiliency, but is also driven by intuitive workflows and dashboards that make it a perfect fit for SMBs with limited IT personnel. So whether you have one business location or several hundred, IT can spend less time on managing network infrastructure and more time on creating value for the business.

STREAMLINED NETWORK OPERATIONS

Aruba Central eliminates the inefficiency of using disjointed, domain-specific network management tools. It begins with a network health summary dashboard that provides quick insights to analyze and improve the network—whether it be the wired or wireless LAN, or performance across the WAN.

From this single dashboard, IT operators can readily assess the state of the network with views into global and sitelevel details. Selecting a site changes the interface to only show network devices and connected clients specific to that location. This way, IT operators can swiftly identify potential problems, as well as zero-in on specific locations that require their immediate attention.

SIMPLIFIED ONBOARDING AND PROVISIONING

Onboarding, configuring, and provisioning network devices is a key activity in any environment, but can be time-consuming and complex. Aruba Central accelerates this process with an easy setup wizard, flexible configuration options, and zero touch provisioning, further aided by an intuitive mobile installer app.

KEY FEATURES

- Unified management of wireless, wired, VPN, and SD-WAN for simplified operations
- Al-based insights for faster troubleshooting and continuous network optimization
- Integration with Aruba UXI to proactively monitor and improve the end-user experience
- Advanced IDS/IPS threat defense management
- Powerful monitoring and troubleshooting for remote or home office networks
- APIs and webhooks for ease of integration with other leading IT platforms
- Live Chat and an Al-based search engine for an enhanced support experience
- SaaS, on-premises, and managed service options for flexible consumption and financing

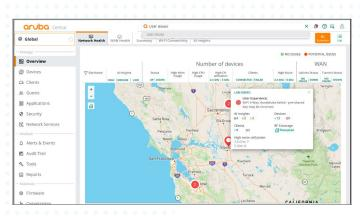


Figure 1: Network Health Summary

Guided Setup Wizard

The setup wizard automatically adds account subscriptions, synchronizes device inventory from orders, and assigns purchased licenses to devices.

This saves time, improves accuracy, and makes it easier to onboard devices into your environment.



Flexible Config Options

To simplify device configurations, Aruba Central uses templates and a UI option that features guided, step-by-step workflows. For devices with common configuration requirements, network admins can use groups to instantly apply or modify settings across large sets of devices.

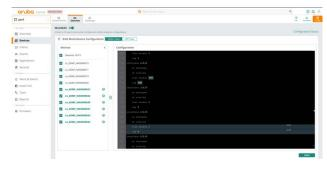


Figure 2: Multi-editor for configuring Aruba CX switches at scale

Additional options are available for Aruba CX switches, including pre-built express configs that enable network-wide changes with only a few prompt-driven inputs. A multi-editor is also available for more advanced configurations. Both options offer built-in device validation, giving network admins the ability to rapidly stage, test, and roll-out changes while ensuring common criteria and existing policies are met.

Zero Touch Provisioning

Zero touch provisioning provides a simple, intuitive workflow for setting up APs, switches, and gateways – no onsite IT involvement required. Configuration parameters can be defined within Aruba Central based on network- or sitespecific requirements. To get started, simply plug in and power on a device. As the device boots up, it connects to Aruba Central and automatically receives its running configuration from the cloud.

Mobile Installer App

The mobile installer app allows you to delegate the installation and deployment of devices to trusted resources or third-party service providers. The app lets you define the access privileges of each IT resource and track the onboarding process as devices are scanned and added to the assigned network. The zero touch provisioning process is then used, and the status of each device is instantly updated in the Aruba Central installer dashboard.

Supported Network Devices

Aruba Central provides management for a wide range of Aruba wireless APs, switches, and gateways (formerly known as controllers). For wireless networks, Aruba Central supports deployments both with and without gateways.

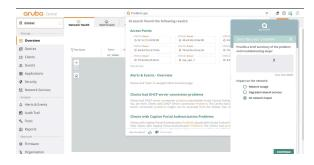


Figure 3: AI Search with integrated live chat support

AI-POWERED MONITORING AND TROUBLESHOOTING

When a network- or business-impacting problem occurs, quick detection, root cause identification, and resolution are at the core of maintaining a stable environment. Aruba Central enables 24x7, intelligent monitoring of networks, applications, client devices, and end-user experience, all correlated into powerful visualizations and dashboards.

AIOps for Wireless, Wired, and WAN

Aruba Central includes a full-service AIOps solution that automates common troubleshooting activities, reducing IT support tickets and associated costs. Aruba's AIOps solution is based on machine learning models that are consistently trained with network performance data collected from tens of thousands of Aruba customers across every vertical, market segment, and network type.

Core components of the AIOps solution include:

- Al Insights: Automatically surface and diagnose an array of common network-impacting issues by using dynamic, per-site baselines that are continuously tuned as conditions change – no manual setup or adjustment of service level thresholds required. Built-in anomaly detection highlights the severity and impact of issues as they occur, helping IT pinpoint root cause and proper remediation steps with 95% accuracy.
- Al Search: A natural language processing (NLP) engine of the Aruba Central data lake that points to solution guides, troubleshooting tips, and more. Whether operators are looking for best practices on device configurations or need to isolate a problem impacting a specific user, Al Search provides fast, interactive responses that simplify Day 0 to Day 2 operations.
- Al Assist: Uses event-driven automation to collect diagnostics, post them to a shared location, and even notify Aruba TAC for proactive customer support.

Eliminating manual troubleshooting can help solve issues up to 90% faster. Customers can also tap into anonymized peer benchmarks that offer optimal configuration settings based on performance levels at sites with similar network characteristics – in some cases improving capacity by up to 25%.

Lastly, **self-healing workflows** can be enabled to automatically update configurations as needed, helping IT fix issues without manual intervention.

Additional Monitoring Capabilities

Detailed health and analytics dashboards are also available to monitor:

- Network health: Gain broad visibility into network-wide performance, and drill-in to specific sites with summaries of device utilization, configuration compliance, and other statistics.
- **Application visibility:** Monitor application health across the network, ensuring critical services receive priority traffic while tracking and enforcing acceptable usage by site, device, or location.
- UCC analytics: A consolidated view of how VoIP applications are performing with mean opinion scores (MOS) and insights into potential RF performance and capacity issues.
- **Client health:** Delivers a multitude of details on devices connected to the network, including insights into client performance, connectivity status, physical location, and the data path.
- Al-based connectivity insights: Automatically identify potential Wi-Fi connectivity issues tied to DHCP, DNS, authentication failures, and more.

For wired networks, IT operators gain visibility into the health and utilization of both individual and stacked switches. This includes port status, PoE consumption, VLAN assignments, device and neighbor connections, power status, and more with built-in alerts and events that accelerate wired network troubleshooting.

Built-in Troubleshooting Tools

Troubleshooting capabilities include live events, packet capture, logs, and rich command line tools. Diagnostic checks such as ping tests and traceroutes are also available, as are device-level performance tests for Aruba infrastructure.

User Experience Insight Integration

Aruba User Experience Insight (UXI) completes IT's understanding of application and network health by measuring it from the perspective of end users. UXI sensors deliver continuous monitoring and testing of wireless, wired, and WAN performance, reporting any anomalies directly to the Aruba Central network health dashboard. When a problem is detected, IT can quickly identify systemic or intermittent issues in any location, then access the full UXI dashboard for advanced troubleshooting.



Figure 4: AI-based Wi-Fi connectivity insights

AI-POWERED OPTIMIZATION

Cloud, IoT, and newer applications such as 8K video streaming and AR/VR are flooding Wi-Fi networks. Combined with poor building conditions that can interfere with client connectivity, these bandwidth-intensive applications can have a crippling effect on network performance and enduser experience.

Aruba Central orchestrates a number of unique Al-powered capabilities that keep Wi-Fi networks performing at peak levels.

Deliver SLA-Grade Application QoS

Guarantee performance and optimize user experience with Air Slice. By dynamically allocating radio resources such as time, frequency, and spatial streams, Air Slice helps guarantee performance for latency-sensitive, high-bandwidth applications such as AR/VR, Zoom, and Slack as well as IoT devices.

Automate RF Management

Improve wireless capacity and coverage controls with AirMatch. By utilizing AI and machine learning, AirMatch analyzes periodic RF data across the network to derive configuration changes for every deployed Aruba AP, which receive dynamic updates based on changing environmental conditions.

Q

Optimize Client Connectivity

Enhance traditional radio and roaming techniques with ClientMatch, a patented RF optimization technology that continually enhances connectivity for Wi-Fi 6 and Wi-Fi 5 clients and eliminates sticky client issues.

Eliminate Indoor Cellular Gaps

Enable seamless handoffs between cellular and Wi-Fi with Air Pass*. Using pre-negotiated agreements with major mobile network operators and the Wi-Fi certified Passpoint® standard, Air Pass eliminates the need for captive portals, usernames, and passwords to deliver a great experience for your guests while reducing costs and management overhead of DAS.

EDGE-TO-CLOUD SECURITY

Hybrid workplace initiatives, IoT, and edge computing are dissolving the traditional IT perimeter. Meanwhile, new security exploits continue to crop up every day. To help tighten networks amidst this increasingly diverse threat landscape, Aruba Central provides a number of advanced security capabilities.

Role-based Policies

Replace manual configuration of static VLANs and ACLs with role-based policies that define proper access privileges for employees, guests, contractors, and other user groups. Aruba Central provides a single location to configure these policies, which are automatically enforced across the network – no matter where users connect, nor whether they're wired in or using Wi-Fi on the LAN, or have moved to another location on the WAN.

Cloud Authentication and Policy

A capability known as Cloud Authentication and Policy further simplifies how IT controls network access while providing a frictionless experience for end users who need connectivity. IT admins can upload allowed client MAC addresses to Central or authenticate users via integrations with common cloud identity stores such as Google Workspace or Azure Active Directory to automatically assign the right level of network access. Client devices can also be onboarded seamlessly using an application that supports macOS, Windows, iOS, and Android operating systems. Cloud Authentication and Policy also provides additional insights into network behavior and usage. Within the associated monitoring dashboard in Central, administrators have visibility into traffic patterns, access requests, connected sessions, and more, helping IT continuously refine and strengthen security postures.

Secure Wireless Segmentation

For venues such as malls or airports that require multitenancy operations, MultiZone enables secure SSID separation without needing to deploy additional access points. A key use case of MultiZone is keeping IoT devices – which aren't very secure – separate from other enterprise traffic without incurring the expense or complexity of deploying and managing another wireless network.

Intrusion Detection

Aruba Central utilizes Aruba's Rogue AP Intrusion Detection Service (RAPIDS) to identify and resolve issues caused by rogue APs and clients. Wired and wireless data is automatically correlated to identify potential threats, strengthening network security and improving incident response processes by reducing false positives.

Web Content Filtering

Web Content Classification (WebCC) classifies websites by content category and rates them by reputation and risk score, enabling IT to block malicious sites to help prevent phishing, DDoS, botnets, and other common attacks.

Integrated Policy Enforcement Firewall

Built-in deep packet inspection sees and classifies thousands of applications for granular, per-app traffic enforcement, allowing IT to block, prioritize, and rate-limit bandwidth for an individual or groups of apps.

AI-based Client Profiling

To close visibility gaps often associated with mobile and IoT devices, Aruba Central offers ML-based classification of all clients. ML algorithms use dynamic comparisons against known clients and MAC range classification in the likely event that unknown devices are connected to your network.

Through this service, Aruba Central automatically categorizes all devices running on any wired or wireless network, using deep packet inspection to provide additional context and behavioral information that help ensure devices are receiving proper policy enforcement.

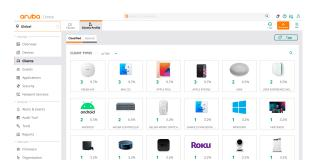


Figure 5: Mobile & IoT device visibility for accurate policy use

SD-BRANCH ORCHESTRATION

Connecting branches and other remote locations using legacy WAN solutions is costly and complex. Aruba SD-Branch can help simplify WAN management while enhancing user experiences. As the cloud-based management console for Aruba SD-Branch, Aruba Central empowers IT to centrally manage virtual, headend, and branch gateways and route traffic over MPLS, broadband, and cellular links.

Aruba Central also provides:

- Integrated topology views for graphical representation of gateways and details per site.
- Monitoring of WAN circuit health, bandwidth availability, and tunnel status for each site.
- Quality of experience (QoE) scores for SaaS apps with drill-downs for root cause analysis.
- WAN orchestration for managing routing preferences across branches and data centers.
- Virtual gateway management to directly extend policies to gateways hosted in public clouds.
- Streamlined management of integrations with AWS Transit Gateway Network Manager and Microsoft Azure Virtual WAN.
- An advanced security dashboard with IDS/IPS, threat intelligence data, and correlation with incident management capabilities.

Please refer to the SD-WAN data sheet for more.

EXTEND OPERATIONS TO IOT

Aruba Central simplifies IoT operations with an integrated dashboard and app store. The dashboard extends network monitoring and insights to BLE and Zigbee devices connected to Aruba access points running AOS 10, helping converge IT and IoT onto the same network.

The integrated app store reduces the complexity of deploying new IoT services, which often require specialized components and skills. With Aruba Central, customers can seamlessly download and deploy best-of-breed apps from leading IoT partners in a couple of clicks.

REPORTING AND MAINTENANCE

Robust Reporting

Aruba Central provides premium-grade reporting features that are included as part of the base license subscriptions. Reports cover device connectivity, network health, capacity planning, and the ability to baseline and compare user experience across various sites in the network. A reporting wizard is also provided to generate scheduled and ondemand reports that highlight network and application health, throughput and usage data, device and client inventory, activity auditing, and much more.

Live Upgrades

Upgrading firmware on network devices often results in downtime or loss of service. In such cases, IT organizations often rely on time-consuming, CLI-based processes, or must place calls to customer support to help initiate upgrades.

Aruba Central offers a radically simplistic approach with a GUI-based workflow to upgrade firmware on deployed network devices. This includes the ability to complete live upgrades to reduce maintenance windows and ensure continuous operations. Upgrades can be completed at the site level, and can also be scheduled during non-peak hours of operation. Lastly, rules governing firmware compliance can also be managed within the Aruba Central UI for all managed devices.

REMOTE WORK

Aruba Central enables IT to easily scale, monitor, and secure the network infrastructure required to support thousands of remote users who need access to corporate applications and services - no taxing, manual setup required. Options include deploying Aruba's microbranch solution with desktop access points to provide an in-office experience, or using plug-andplay Virtual Intranet Access (VIA) VPN clients that connect to Aruba Gateways deployed in data centers or public cloud infrastructure to support employees on the go..

Once employees are connected, IT can centrally monitor and troubleshoot user-impacting problems, including employees who are connected to the VPN. Insights include the client data path, bandwidth consumption, and VPN tunnel health.

ARUBA CENTRAL

DATA SHEET

Proactive notifications of issues helps IT debug issues faster by pinpointing the exact cause of bottlenecks, thereby reducing help desk calls and minimizing user interruptions.

With the Aruba microbranch functionality in AOS 10, IT also gains WAN orchestration and policy-based routing capabilities, as well as integration with cloud security solutions from providers such as Zscaler. The resulting microbranch architecture dramatically simplifies how IT manages connectivity for the hybrid workforce – delivering fast, secure experiences everywhere with minimal overhead.

| aruba Central | | Q 50 | | | | ۹ | ۵ 🕮 🗛 |
|-------------------------|---------------------------------|-------------------------|-----------------|--------------------|----------------|---|-------|
| ← @ 20:4c:03:1e:e9:fc ② | Summery All Insights | O Floor Flan | Performance II | P | | | 9 |
| Manage | | | | | | | |
| 😢 Overview | | | | | | | |
| Device | | | | | | | |
| Eb Clients | WAN SUMMARY WAN Availability | VPN Availability | Usage | Throughp | ut Performance | | |
| Security | Good(99,93%) | Overall Fair(73.69%) | 52.7 MB 67.64 M | Received | Seni NOS | | |
| Analyze | Good(99.93%) | Fair(73.09%) | 52.7 MB 67.04 M | 1 1.41 Mops 1 | 1.8 Mbps 81.96 | | |
| D Live Events | | | DE | AULT_GATEWAY | | | |
| Alerts & Events | | | | ETHD | | | |
| 🛛 Audit Trail | Aug 11, 2021, 19:34 | | | | 2021, 18:24 | | |
| 4 Tools | | | ■ ×50 ■ ×50 | No losues 🔛 Unknow | n 🗌 invelid | | |

Figure 6: Easily detect WAN or VPN issues that impact remote workers

EXTENSIBILITY THROUGH APIS AND WEBHOOKS

For customers developing network automation frameworks, Aruba Central offers extensibility with other leading IT platforms and solutions through APIs and webhooks. By automatically pulling data from Aruba Central into these third-party solutions, network operators can programmatically trigger actions based on certain events or conditions. Common workflows that extend across multiple systems can be further automated, such as creating IT tickets in ServiceNow, or orchestrating configuration changes across hundreds of network devices using Ansible.

ENTERPRISE-GRADE RELIABILITY

Designed from the ground up, Aruba Central ensures the highest possible availability through:

- A web-scale database design for responsive performance, even with large data sets.
- Service redundancy, hosted from data centers worldwide in multiple locations.
- Secure HTTPS connectivity, with certificate-based authentication for the highest level of protection.

FedRAMP Certification in Progress

Aruba Central is currently undergoing FedRAMP certification to enable U.S. federal agencies and participating state and local (SLED) agencies to deploy cloud products and services for their Aruba infrastructure. Certification is expected to be completed in the first half of 2021. For further details on Aruba Central data privacy features, **refer to the technical brief**.

DEPLOY AND MANAGE YOUR WAY

Aruba Central is available via software-as-a-service (SaaS), on-premises, and managed service models, giving customers the choice and flexibility required to suit a diverse set of technical, staffing, and financial requirements.

On-premises Deployments

Aruba Central On-Premises is ideal for customers who want the agility and efficiency of the cloud, but need to adhere to stringent regulatory or compliance requirements. Customers with legacy network designs that may temporarily inhibit cloud adoption are also potential candidates for this option.

Aruba Central On-Premises is powered by purpose-built server appliances, available in either 3-, 5-, or 7-node clusters for enterprise-class scale and resiliency. A 1-node option is also available to support smaller deployments. Please refer to Tables 1-2 and 5 below for additional details on supported features, appliance specifications, and ordering details. You can also find additional purchasing information in the Aruba Central On-Premises **ordering guide**.

Intelligent Operations for Central On-Premises

Further operational and financing flexibility is available through Intelligent Operations for Central On-Premises. This service provides subscription-based usage of the hardware and software that power Aruba Central On-Premises and is configured, managed, and continuously optimized by Aruba technology experts.

Intelligent Operations for Central On-Premises delivers cloud-like flexibility and significantly reduces overhead for in-house IT personnel. The result is an end-to-end solution that enhances IT efficiency, maximizes budgets, and ensures frictionless service delivery for optimal network performance.

Intelligent Operations for Central On-Premises can be included with GreenLake for Aruba service offerings, or as a standalone Professional Service with support. For more details, please refer to Tables 1-3 below, or contact your Aruba sales representative.

SIMPLE, FLEXIBLE CONSUMPTION

Software license suites enable various management features within Aruba Central, and are purchased on a per-device basis. Licenses are available in 1-, 3-, 5-, 7-, and 10-year increments, making it easy for customers to align requirements for AlOps, security, and other desired management features with both current and future budgets.

Foundation Licenses

Foundation licenses enable all primary enterprise features for campus, branch, remote, and data center networks, and provide access to monitoring, reporting and troubleshooting, onboarding, provisioning, orchestration, AI and analytics, content filtering, guest access, UXI integration, and 24x7 TAC (including software support for all hardware).

Advanced Licenses

Advanced licenses include all Foundation features and add enhanced AlOps, security, and other premium features, such as end-to-end segmentation, expanded Al Insights, UCC visibility and reporting, and more.

For more information on these subscriptions and how to order, please refer to Table 4 for cloud-based deployments and Table 5 for on-premises deployments.

ARUBA CENTRAL HELP CENTER

Aruba Central provides context-based assistance when and where you need it the most. The NLP engine of AI Search dynamically adjusts query results based on your location within the Aruba Central user interface, placing helpful solution guides directly at an IT admin's fingertips. In addition to the AI Assist feature that can automatically notify Aruba TAC of an issue, there's also an integrated 24x7 live chat* for real-time support.

For information on features, configurations, and newly supported APs, switches, and gateways, please visit the Aruba Central Help Center.

AIRHEADS COMMUNITY

Aruba's Airheads Community is a great place to connect, innovate, and share with some of the sharpest enthusiasts in the networking industry. You'll get access to discussion forums, expert articles, and cutting-edge content. Learn more at arubanetworks.com/airheads-community/

CUSTOMER FIRST, CUSTOMER LAST SUPPORT

Aruba products that are assigned an Aruba Central subscription are fully supported and include:

- · 24x7 priority technical support for troubleshooting.
- Software updates and upgrades for Aruba Central and all Aruba hardware products managed by Aruba Central.
- Options to upgrade parts replacement for all hardware managed by Aruba Central with a Foundation Care for Aruba contract for either next business day exchange or 4-hour onsite repair and replacement.

In addition to hardware replacement options, you can also optionally add **Aruba Pro Care** for fast access to senior Aruba TAC Engineers, who are assigned as a single point of contact for case management, reducing the time spent addressing and resolving issues.

For complete details on Foundation Care and Aruba Pro Care, please visit: https://www.arubanetworks.com/support-services/

FOR SERVICE PROVIDERS

Aruba Central provides an option for managed service providers (MSPs) to manage multi-tenant network environments for enterprises. More information on MSP mode and other technical details are available in the **Aruba Central Help Center**.

DESIGN, DEPLOYMENT, MIGRATION, AND MANAGEMENT SERVICES

Aruba Professional Services can help you rapidly deploy Aruba Central and other components of Aruba ESP with **QuickStart Services** that provide expert audit, design, and deployment or migration assistance following Aruba best practices. Aruba AirWave customers migrating to Aruba Central can take advantage of our pre-defined migration service. Contact your Aruba sales representative for more information.

You can also optimize your deployments across the technology lifecycle to maximize value with Proactive Engineering Services, providing technology management and easy renewal or expansion services. Learn more here.

Table 1: Aruba Central Deployment Model Comparison

| | Cloud (SaaS) | On-premises | Intelligent Operations for Central On-Premises | |
|----------------------------------|--------------------------------------|--|---|--|
| Server Appliances | | | | |
| Server Options | N/A | 1, 3, 5 and 7 server options | SOW based | |
| Server Support | N/A | Optional | \checkmark | |
| Software | | | | |
| License Model | Per device (AP, switch, gateway) | Per device (AP, switch, controller) | SOW based | |
| License Duration | Fixed Term (1-, 3-, 5-, 7-, 10-year) | Fixed Term (1-, 3-, 5-, 7-, 10-year) | SOW based | |
| Software Support | \checkmark | \checkmark | \checkmark | |
| Network Devices | | | | |
| Scale | N/A | Up to 25K network devices | Up to 25K network devices | |
| Supported Devices | Aruba IAPs, Switches, Gateways | Aruba APs/IAPs, Switches, Controllers, and Conductors | SOW based | |
| Compatible OS | InstantOS, SD-WAN, AOS-S, AOS-CX | InstantOS, AOS6, AOS8, AOS-S, AOS-CX | InstantOS, AOS6, AOS8, AOS-S, AOS-CX | |
| Hardware Support | Optional | Optional | Optional | |
| Select Features | | | | |
| Al Insights | Wi-Fi, Wired, SD-WAN | Wi-Fi Health Insights | Wi-Fi Health Insights | |
| Al Search | \checkmark | N/A | N/A | |
| Al Assist/Live Chat | \checkmark | N/A | N/A | |
| Contact Tracing | \checkmark | N/A | N/A | |
| UXI Integration | \checkmark | N/A | N/A | |
| Dynamic Segmentation | \checkmark | \checkmark | \checkmark | |
| WAN Support | SD-WAN/SD-Branch | N/A | N/A | |
| APIs/Webhooks | \checkmark | \checkmark | \checkmark | |
| Miscellaneous | | | | |
| Professional Services | Optional | Optional | Included | |
| Managed Service Provider Mode | Optional | N/A | N/A | |



Table 2: Aruba Central On-Premises Appliance Technical Specifications

| Category | Aruba Central Appliance (R1Q05B) | Aruba Central Ready AirWave 8 Appliance (R1Q04B) | | |
|------------------------|--|---|--|--|
| System Specifications | | | | |
| CPU | 2, 20-Core Intel Xeon-Gold 6138, 3.6 GHz, HPE DL360 Gen10 | | | |
| Memory | 512GB | | | |
| Storage | 2 2TB SSD or SAS HDD (4TB in RAID 0 configuration) 4 1TB SSD HDD (2 TB in RAID 10 configur | | | |
| Scalability | | | | |
| Managed Devices | Up to 25,000 with | a 7-node cluster | | |
| Power | | | | |
| Power | 500 W Flexible Slot (FS) plati | num hot-plug power supply | | |
| Power Supply | Optional redunda | ant power supply | | |
| AC Input Voltage | 110/220 V ac A | Auto-Selecting | | |
| AC Input Frequency | 50/60 Hz Auto-Selecting | | | |
| Physical | | | | |
| Rackmount | 1U SFF easy 1U Cable man | | | |
| Dimensions (H x W x D) | 4.29 x 43.46 x 70.7 cm (1.7 x 17.1 x 27.8 in) | | | |
| Weight | 16.27 kg (35.9 lb), Maximum | | | |
| HPE SmartDrives | 4 LFF SAS/SATA/SSD 8 or 10 SFF SAS/SATA/SSD | | | |
| Networking | 4 x 1 GbE embedded + FlexibleLOM slot | | | |
| VGA/Serial/USB ports | Front VGA (Optional), rear VGA standard and serial (Optional), 5 USB 3.0 | | | |
| Industry compliance | ASHRAE A3 and A4, Lower idle power | | | |
| Warranty | | | | |
| Hardware | 1 year parts | | | |
| Software | 90 days | | | |

Table 3: Intelligent Operations for Central On-Premises

| Category | Service Capability | Description | | |
|--|--|--|--|--|
| Day 0 and Day 1 Services (Quick Start Service for strat- egy, assessment, design, and deployment) | Installation | Rack and stack of server infrastructure based on an Aruba-provided design blueprint | | |
| | Migration | Based on an Aruba-provided migration blueprint | | |
| | Deployment and Configuration | Deployment and configuration of all software | | |
| | Knowledge Transfer | Training for customer stakeholders with high-level and low-level design docs | | |
| Day 2 Services (Intelligent Operations Sub- scription for ongoing manage- ment and optimization) | Software Upgrades | Major, minor, and patch upgrades completed by Aruba IT Ops | | |
| | System Status and Solution Performance | Proactive tuning and optimization to avoid outages | | |
| | Hardware Status | 24x7 active monitoring of solution by Aruba IT Ops | | |
| | Adoption of New Capabilities | Monthly assessment with designated Customer Success Manager to evaluate usage and determine appropriate change windows | | |

 Table 4: Aruba Central Ordering and Licensing Information for Cloud Deployments

| ba Access Points |
|--|
| Aruba Central AP Foundation 1 year Subscription E-STU |
| Aruba Central AP Foundation 3 year Subscription E-STU |
| Aruba Central AP Foundation 5 year Subscription E-STU |
| Aruba Central AP Foundation 7 year Subscription E-STU |
| Aruba Central AP Foundation 10 year Subscription E-STU |
| a Access Points |
| Aruba Central AP Advanced 1 year Subscription E-STU |
| Aruba Central AP Advanced 3 year Subscription E-STU |
| Aruba Central AP Advanced 5 year Subscription E-STU |
| Aruba Central AP Advanced 7 year Subscription E-STU |
| Aruba Central AP Advanced 10 year Subscription E-STU |
| Gateways |
| Aruba Central WLAN Gateway 1 year Subscription E-STU |
| Aruba Central WLAN Gateway 3 year Subscription E-STU |
| Aruba Central WLAN Gateway 5 year Subscription E-STU |
| Aruba Central WLAN Gateway 7 year Subscription E-STU |
| Aruba Central WLAN Gateway 10 year Subscription E-STU |
| ba Switches |
| Aruba Central 25xx/4100i/6000/6100/8 to 12 port Switch Foundation 1 year Subscription E-STU |
| Aruba Central 25xx/4100i/6000/6100/8 to 12 port Switch Foundation 3 year Subscription E-STU |
| Aruba Central 25xx/4100i/6000/6100/8 to 12 port Switch Foundation 5 year Subscription E-STU |
| Aruba Central 25xx/4100i/6000/6100/8 to 12 port Switch Foundation 7 year Subscription E-STU |
| Aruba Central 25xx/4100i/6000/6100/8 to 12 port Switch Foundation 10 year Subscription E-STU |
| Aruba Central 62xx or 29xx Switch Foundation 1 year Subscription E-STU |
| Aruba Central 62xx or 29xx Switch Foundation 3 year Subscription E-STU |
| Aruba Central 62xx or 29xx Switch Foundation 5 year Subscription E-STU |
| Aruba Central 62xx or 29xx Switch Foundation 7 year Subscription E-STU |
| Aruba Central 62xx or 29xx Switch Foundation 10 year Subscription E-STU |
| Aruba Central 63xx or 38xx Switch Foundation 1 year Subscription E-STU |
| Aruba Central 63xx or 38xx Switch Foundation 3 year Subscription E-STU |
| Aruba Central 63xx or 38xx Switch Foundation 5 year Subscription E-STU |
| Aruba Central 63xx or 38xx Switch Foundation 7 year Subscription E-STU |
| Aruba Central 63xx or 38xx Switch Foundation 10 year Subscription E-STU |
| Aruba Central 64xx or 54xx Switch Foundation 1 year Subscription E-STU |
| Aruba Central 64xx or 54xx Switch Foundation 3 year Subscription E-STU |
| Aruba Central 64xx or 54xx Switch Foundation 5 year Subscription E-STU |
| Aruba Central 64xx or 54xx Switch Foundation 7 year Subscription E-STU |
| Aruba Central 64xx or 54xx Switch Foundation 10 year Subscription E-STU |
| Aruba Central 8xxx Switch Foundation 1 year Subscription E-STU |
| Aruba Central 8xxx Switch Foundation 3 year Subscription E-STU |
| Aruba Central 8xxx Switch Foundation 5 year Subscription E-STU |
| |
| Aruba Central 8xxx Switch Foundation 7 year Subscription E-STU |
| |

ORDERING INFORMATION

Licenses for SD-WAN/SD-Branch Gateways

Refer to the Aruba Central SD-WAN Data Sheet: https://www.arubanetworks.com/assets/ds/DS_SD-WAN.pdf

NBD Hardware Support SKUs for Aruba APs, Switches, and Wireless Controllers

Contact your Aruba sales representative or value-added reseller

Refer to the following portfolio pages for additional information on each network device

Access Points: https://www.arubanetworks.com/products/networking/access-points/

Switches: https://www.arubanetworks.com/products/networking/switches/

Gateways and Controllers: https://www.arubanetworks.com/products/networking/gateways-and-controllers/

Note: Aruba Central (CM) SKUs are also available to simplify ordering within the U.S. and Canada. Refer to the respective Wireless Access Point and Switch Data Sheets and Ordering Guides for more information.

Table 5: Aruba Central On-Premises Ordering Information

ORDERING INFORMATION

| ORDERING INFOR | MATION |
|------------------|--|
| Central On-Premi | ises Server Appliances |
| R1Q05B | Aruba Central Appliance |
| R1Q04B | Aruba Central Ready AirWave 8 Appliance |
| Foundation Licen | ses for Access Points |
| R6U63AAE | Aruba Central On-Premises AP Foundation 1 year Subscription E-STU |
| R6U64AAE | Aruba Central On-Premises AP Foundation 3 year Subscription E-STU |
| R6U65AAE | Aruba Central On-Premises AP Foundation 5 year Subscription E-STU |
| R6U66AAE | Aruba Central On-Premises AP Foundation 7 year Subscription E-STU |
| R6U67AAE | Aruba Central On-Premises AP Foundation 10 year Subscription E-STU |
| Foundation Licen | ses for Aruba Switches |
| R6U73AAE | Aruba Central On-Premises 25xx/4100i/6000/6100/8 to 12 port Switch Foundation 1 year Subscription E-STU |
| R6U74AAE | Aruba Central On-Premises 25xx/4100i/6000/6100/8 to 12 port Switch Foundation 3 year Subscription E-STU |
| R6U75AAE | Aruba Central On-Premises 25xx/4100i/6000/6100/8 to 12 port Switch Foundation 5 year Subscription E-STU |
| R6U76AAE | Aruba Central On-Premises 25xx/4100i/6000/6100/8 to 12 port Switch Foundation 7 year Subscription E-STU |
| R6U77AAE | Aruba Central On-Premises 25xx/4100i/6000/6100/8 to 12 port Switch Foundation 10 year Subscription E-STU |
| R6U78AAE | Aruba Central On-Premises 62xx or 29xx Switch Foundation 1 year Subscription E-STU |
| R6U79AAE | Aruba Central On-Premises 62xx or 29xx Switch Foundation 3 year Subscription E-STU |
| R6U80AAE | Aruba Central On-Premises 62xx or 29xx Switch Foundation 5 year Subscription E-STU |
| R6U81AAE | Aruba Central On-Premises 62xx or 29xx Switch Foundation 7 year Subscription E-STU |
| R6U82AAE | Aruba Central On-Premises 62xx or 29xx Switch Foundation 10 year Subscription E-STU |
| R6U83AAE | Aruba Central On-Premises 63xx or 38xx Switch Foundation 1 year Subscription E-STU |
| R6U84AAE | Aruba Central On-Premises 63xx or 38xx Switch Foundation 3 year Subscription E-STU |
| R6U85AAE | Aruba Central On-Premises 63xx or 38xx Switch Foundation 5 year Subscription E-STU |
| R6U86AAE | Aruba Central On-Premises 63xx or 38xx Switch Foundation 7 year Subscription E-STU |
| R6U87AAE | Aruba Central On-Premises 63xx or 38xx Switch Foundation 10 year Subscription E-STU |
| R8M10AAE | Aruba Central On-Premises 64xx or 54xx Switch Foundation 1 year Subscription E-STU |
| R8M11AAE | Aruba Central On-Premises 64xx or 54xx Switch Foundation 3 year Subscription E-STU |
| R8M12AAE | Aruba Central On-Premises 64xx or 54xx Switch Foundation 5 year Subscription E-STU |
| R8M13AAE | Aruba Central On-Premises 64xx or 54xx Switch Foundation 7 year Subscription E-STU |
| R8M14AAE | Aruba Central On-Premises 64xx or 54xx Switch Foundation 10 year Subscription E-STU |
| | Araba central on-internises of An or Stand Switch Foundation for year Subscription E-STO |



ORDERING INFORMATION

Foundation Licenses for Aruba Switches (continued)

| Foundation Electise | Stor Arubu Switches (continued) |
|-----------------------------------|---|
| R6U88AAE | Aruba Central On-Premises 8xxx Switch Foundation 1 year Subscription E-STU |
| R6U89AAE | Aruba Central On-Premises 8xxx Switch Foundation 3 year Subscription E-STU |
| R6U90AAE | Aruba Central On-Premises 8xxx Switch Foundation 5 year Subscription E-STU |
| R6U91AAE | Aruba Central On-Premises 8xxx Switch Foundation 7 year Subscription E-STU |
| R6U92AAE | Aruba Central On-Premises 8xxx Switch Foundation 10 year Subscription E-STU |
| Foundation License | es for Wireless Controllers |
| R6U58AAE | Aruba Central On-Premises Campus Controller Foundation 1 year Subscription E-STU |
| R6U59AAE | Aruba Central On-Premises Campus Controller Foundation 3 year Subscription E-STU |
| R6U60AAE | Aruba Central On-Premises Campus Controller Foundation 5 year Subscription E-STU |
| R6U61AAE | Aruba Central On-Premises Campus Controller Foundation 7 year Subscription E-STU |
| R6U62AAE | Aruba Central On-Premises Campus Controller Foundation 10 year Subscription E-STU |
| Next Business Day | (NBD) Hardware Support SKUs for Central On-Premises Appliances |
| HW2A6E | 1 Year Foundation Care NBD Exchange Hardware – Central On-Premises Appliance |
| HW2A8E | 3 Year Foundation Care NBD Exchange Hardware – Central On-Premises Appliance |
| HW2B1E | 4 Year Foundation Care NBD Exchange Hardware – Central On-Premises Appliance |
| HW2B4E | 5 Year Foundation Care NBD Exchange Hardware – Central On-Premises Appliance |
| NBD Hardware Sup | port SKUs for Aruba APs, Aruba Central On-Premises Switches, and Wireless Controllers |
| Contact your Aruba s | ales representative or value-added reseller |
| Refer to the followi | ng portfolio pages for additional information on each network device |
| Access Points: https: | //www.arubanetworks.com/products/networking/access-points/ |
| Aruba Central On-Pre Switches/ | mises Switches: https://www.arubanetworks.com/products/networking/Aruba Central On-Premises |
| | |

Gateways and Controllers: https://www.arubanetworks.com/products/networking/gateways-and-controllers/

For additional ordering and licensing guidance for the on-premises version of Aruba Central, please refer to the ordering guide.

12



© Copyright 2021 Hewlett Packard Enterprise Development LP. The information contained herein is subject to change without notice. The only warranties for Hewlett Packard Enterprise products and services are set forth in the express warranty statements accompanying such products and services. Nothing herein should be construed as constituting an additional warranty. Hewlett Packard Enterprise shall not be liable for technical or editorial errors or omissions contained herein.

DS_ArubaCentral_RVK_102721 a00049630enw

Contact us at www.arubanetworks.com/contact